





#### **♦MAJOR USES**

•For Switching Mode Power Supply Normal mode noise filter

# **◆FEATURES**

- Achieved significant miniaturization when compared to a ferrite choke
- •Reduced high frequency iron loss when compared to a silicon steel choke
- Excellent DC superimposition characteristics and temperature characteristics when compared to a dust choke
- •Unidirectional leakage flux enables parts to be mounted adjacently adjacent mounting parts.

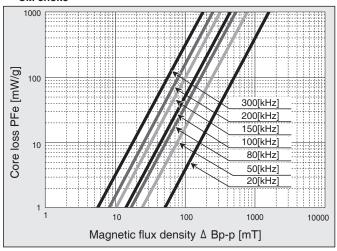


Core Part No.	Cross Sectional Area [cm²]	Magnetic Path Length [cm]	Weight [g]	Outside Dimensions			Inductance Coefficient AL Value			BIAS
				φD [mm]	φd [mm]	W [mm]	0Α [μΗ]	Rating* [µH]	Rated Current Ampere Turn [AT]	CHARACTERISTICS Graph
LNC181210G	0.26	4.71	11	20.2	8.8	11.8	0.122	0.116	150	
LNC191305G	0.13	5.03	6	22.0	10.0	8.0	0.050	0.045	200	
LNC221310G	0.40	5.50	17	24.7	10.5	12.0	0.164	0.147	190	1
LNC251510G	0.44	6.28	23	28.3	12.7	12.3	0.133	0.120	300	
LNC251515G	0.66	6.28	35	28.3	12.7	17.5	0.185	0.170	330	
LNC322010G	0.53	8.17	36	35.2	17.5	12.3	0.137	0.125	330	
LNC372310G	0.62	9.42	47	40.5	19.5	13.0	0.154	0.140	350	
LNC372315G	0.92	9.42	69	40.5	19.5	18.0	0.210	0.190	400	2
LNC462715G	1.25	11.50	113	49.4	22.7	18.0	0.235	0.207	450	
LNC462725G	2.09	11.50	185	49.4	22.7	28.0	0.360	0.320	550	

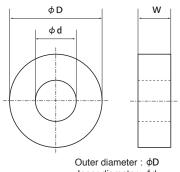
<sup>\*10</sup>kHz, ±25%

#### **◆**CORE LOSS CHARACTERISTICS

# ●CM choke



#### **♦DIMENSIONS OF CORE**



Inner diameter :  $\phi$ d

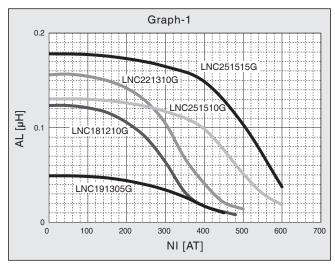
Width : W

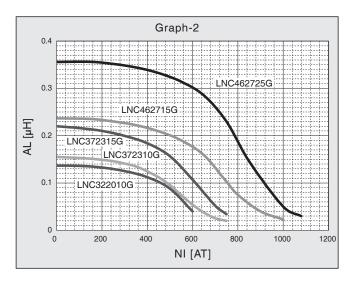


# **CM**Series

# **◆**D.C. BIAS CHARACTERISTICS AL-AT

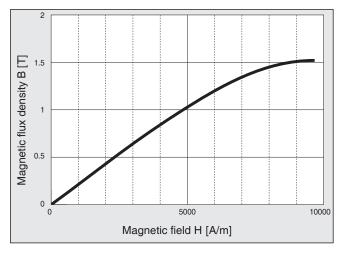
●Frequency: 10[kHz]





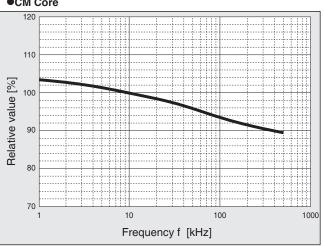
#### **◆MAGNETIC FIELD - MAGNETIC DENSITY**

# WAGNETIC FIELD - MAGNETIC DENSITY



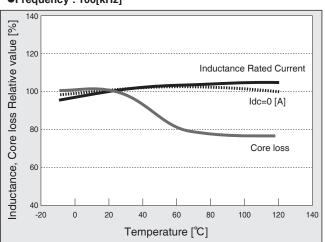
#### **♦FREQUENCY - INDUCTANCE CHARACTERISTICS**





# **◆TEMPERATURE DEPENDENCE - INDUCTANCE AND CORE LOSS**

# ●Frequency: 100[kHz]







# NANOCRYSTALLINE/AMORPHOUS/DUST CHOKE COILS

- Always read "Notes on Use" before using the product in order to enable you to use the product correctly and prevent any faults and accidents from occurring.
- Request the Product Specification on the product of NIPPON CHEMI-CON CORPORATION to refer to it as well as this brochure prior to the order of the products. Some specific notes on use of the ordered product may be described in the specifications.
- The products listed in this catalog are designed and manufactured for general electronics equipment use and are not intended for use in applications that can adversely affect human life; where the malfunction of equipment may cause damage to life or property. In addition, our products are not intended to be used in specific applications that may cause a major social impact. Please consult with us in advance of usage of our products in the following listed applications. ① Aerospace equipment ② Power generation equipment such as thermal power, nuclear power etc. ③ Medical equipment ④ Transport equipment (automobiles, trains, ships, etc.) ⑤ Transportation control equipment ⑥ Disaster prevention / crime prevention equipment ⑦ Highly publicized information processing equipment ⑧ Submarine equipment ⑨ Other applications that are not considered general-purpose applications.
- The circuits described as examples in this catalog and the "delivery specifications" are featured in order to show the operations and usage of our products, however, this fact does not guarantee that the circuits are available to function in your equipment systems. We are not in any case responsible for any failures or damage caused by the use of information contained herein. You should examine our products, of which the characteristics are described in the "delivery specifications" and other documents, and determine whether or not our products suit your requirements according to the specifications of your equipment systems. Therefore, you bear final responsibility regarding the use of our products.
  - Please make sure that you take appropriate safety measures such as use of redundant design and malfunction prevention measures in order to prevent fatal accidents and/or fires in the event any of our products malfunction.
- We strongly recommend our customers to purchase Nippon Chemi-Con products only through our official sales channels. We assume no responsibility for any defects or damages caused by using products purchased from outside our official sales channel or of counterfeit goods. In addition, we will ask the customer to pay the investigation cost for products purchased outside our official sales channel.
- We reserve the right to discontinue production and delivery of products. We do not guarantee that all the products included in this catalog will be available in the future.

  The aforementioned does not apply in the case of individual agreements deviating from the foregoing for customer-specific products
- We continually strive to improve the quality and reliability of our products, but in any case that our product does not meet our published specifications, please stop using it promptly and contact us immediately. As for compensation for non-conforming goods delivered by Chemi-Con, we will limit it only to goods found in non-compliance of our published specifications. This may be accomplished by a no cost replacement of non-conforming individual products, a credit of the piece price paid per each individual non-conforming product, or in other ways deemed necessary.

In addition, we have an established system with enhanced traceability, therefore we will limit the applicable lot items for any potential compensation.

Accessory
Standard Specifications • Precautions and Guidelines
Minimum Order Quantity
Characteristics
Coil Design Request