GVD

GPD

Downsized

Higher ripple

Higher vibration resistance

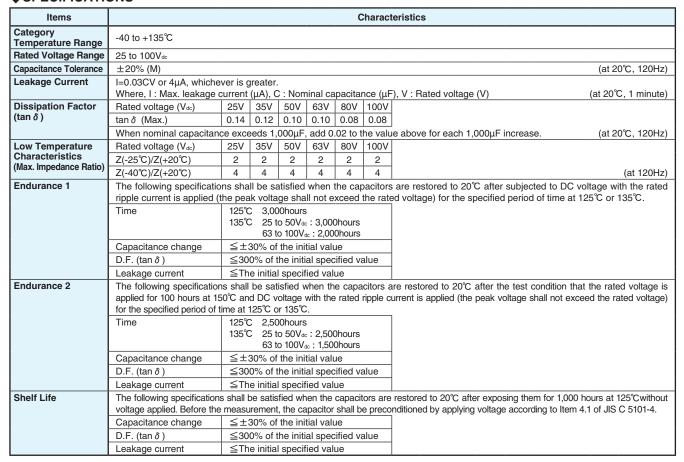
Higher temperature





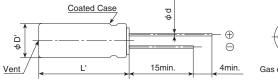
- Guaranteed short time at 150°C
- Downsized and high-ripple current version of GPA series
- For automobile modules and other high temperature applications
- Endurance with ripple current: 2,000 to 3,000 hours at 125°C to 135°C
- Solvent resistant type (see PRECAUTIONS AND GUIDELINES)
- RoHS2 Compliant
- AEC-Q200 compliant: Please contact Chemi-Con for more details, test data, information.

◆SPECIFICATIONS



◆DIMENSIONS [mm]

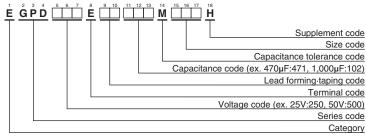
●Terminal Code: E





φD	12.5	16	18				
φd	0.6	0.8	0.8				
F	5.0	7.5	7.5				
φD'	φD±0.5						
Ľ		₁ +1.5					
_		-1.0					

◆PART NUMBERING SYSTEM



Please refer to "Product code guide (radial lead type)"





STANDARD RATINGS

WV (V _{dc})	Cap (μF)	Case size	tan δ	ESR (Ω max./100kHz)		Rated ripple current (mArms/100kHz)		Part No.
(Vdc)		φD×L(mm)		20℃	-40°C	125℃	135℃	
	2,000	12.5 × 20	0.16	0.042	0.48	2,760	1,690	EGPD250E□□202MK20H
	3,000	12.5 × 25	0.18	0.033	0.30	3,480	2,010	EGPD250E □ □ 302MK25H
	3,300	16 × 20	0.18	0.035	0.27	3,040	1,860	EGPD250E □ □ 332ML20H
	3,600	12.5 × 30	0.18	0.028	0.24	4,490	2,900	EGPD250E□□362MK30H
	4,300	18 × 20	0.20	0.034	0.22	3,250	1,870	EGPD250E□□432MM20F
	4,700	12.5 × 35	0.20	0.025	0.21	5,140	3,190	EGPD250E□□472MK35H
	4,700	16 × 25	0.20	0.028	0.22	4,260	2,870	EGPD250E□□472ML25H
25	5,100	12.5 × 40	0.22	0.024	0.19	5,810	3,470	EGPD250E□□512MK40H
	5,600	16 × 30	0.22	0.023	0.18	5,480	3,400	EGPD250E□□562ML30H
	6,200	18 × 25	0.24	0.027	0.19	4,500	2,900	EGPD250E□□622MM25H
	7,500	16 × 35	0.26	0.020	0.14	6,070	3,630	EGPD250E□□752ML35H
	7,500	18 × 30	0.26	0.022	0.16	5,600	3,470	EGPD250E□□752MM30F
	9,100	16 × 40	0.30	0.019	0.12	6,810	3,930	EGPD250E□□912ML40H
	10,000	18 × 35	0.32	0.019	0.12	6,280	3,750	EGPD250E 103MM35H
	12,000	18 × 40	0.36	0.018	0.10	7,070	4,080	EGPD250E□□123MM40H
	1,300	12.5 × 20	0.12	0.042	0.48	2,760	1,690	EGPD350E□□132MK20H
	1,800	12.5 × 25	0.12	0.033	0.30	3,480	2,010	EGPD350E□□182MK25H
	2,000	16 × 20	0.12	0.035	0.27	3,040	1,860	EGPD350E 202ML20H
	2,200	12.5 × 30	0.14	0.028	0.24	4,490	2,900	EGPD350E 222MK30H
	2,400	18 × 20	0.14	0.034	0.22	3,250	1,870	EGPD350E□□242MM20I
	2,700	12.5 × 35	0.14	0.025	0.21	5,140	3,190	EGPD350E□□272MK35H
	3,000	16 × 25	0.14	0.028	0.22	4,260	2,870	EGPD350E□□302ML25H
35	3,300	12.5 × 40	0.16	0.024	0.19	5,810	3,470	EGPD350E□□332MK40H
33	3,600	16 × 30	0.16	0.024	0.19	5,480	3,400	EGPD350E 362ML30F
	3,900	18 × 25	0.16	0.023	0.19	4,500	2,900	EGPD350E 392MM25
	4,300	16 × 35	0.18	0.027	0.19	6,070	3,630	EGPD350E 432ML35
	4,700	18 × 30	0.18	0.020	0.14	5,600	3,470	EGPD350E 432ML35F
	5,600	16 × 40	0.18	0.022	0.10	6,810	3,930	EGPD350E 562ML40F
					-	 		EGPD350E 622MM35
	6,200 7,500	18 × 35	0.22	0.019	0.12 0.10	6,280	3,750 4,080	EGPD350E 752MM40
		18 × 40	\rightarrow	0.018		7,070		
	620	12.5 × 20	0.10	0.073	0.88	2,400	1,470	EGPD500E 621MK20H
	820	12.5 × 25	0.10	0.058	0.67	3,350	2,260	EGPD500E 821MK25H
	1,000	16 × 20	0.10	0.050	0.55	2,960	1,870	EGPD500E 102ML20H
	1,100	12.5 × 30	0.10	0.048	0.52	4,220	2,520	EGPD500E 112MK30H
	1,300	12.5 × 35	0.10	0.042	0.44	4,810	2,780	EGPD500E 132MK35H
	1,300	16 × 25	0.10	0.042	0.44	4,040	2,500	EGPD500E 132ML25H
	1,300	18 × 20	0.10	0.042	0.44	3,130	2,110	EGPD500E 132MM20
50	1,600	12.5 × 40	0.10	0.037	0.36	5,240	3,020	EGPD500E 162MK40H
	1,600	16 × 30	0.10	0.035	0.36	5,130	2,960	EGPD500E 162ML30H
	1,800	18 × 25	0.10	0.033	0.32	4,230	2,530	EGPD500E 182MM25
	2,200	16 × 35	0.12	0.029	0.27	5,480	3,160	EGPD500E 222ML35H
	2,400	18 × 30	0.12	0.028	0.25	5,240	3,020	EGPD500E 242MM30
	2,700	16 × 40	0.12	0.025	0.22	5,930	3,420	EGPD500E 272ML40H
	3,000	18 × 35	0.14	0.024	0.20	5,870	3,390	EGPD500E 302MM35
	3,600	18 × 40	0.14	0.023	0.16	6,420	3,700	EGPD500E 362MM40
	390	12.5 × 20	0.10	0.072	0.56	1,640	1,420	EGPD630E 391MK20
	560	12.5 × 25	0.10	0.052	0.39	2,520	2,050	EGPD630E 561MK25
	680	16 × 20	0.10	0.053	0.34	2,140	1,910	EGPD630E 681ML20I
	750	12.5 × 30	0.10	0.042	0.30	3,110	2,630	EGPD630E□□751MK30
	910	12.5 × 35	0.10	0.035	0.25	3,760	2,970	EGPD630E 911MK35
	910	18 × 20	0.10	0.044	0.26	2,350	2,100	EGPD630E□□911MM20
	1,000	16 × 25	0.10	0.038	0.23	2,940	2,680	EGPD630E 102ML25
63	1,100	12.5 × 40	0.10	0.031	0.22	4,610	3,260	EGPD630E□□112MK40
	1,200	16 × 30	0.10	0.034	0.20	3,860	3,050	EGPD630E 122ML30
	1,300	18 × 25	0.10	0.033	0.19	3,080	2,810	EGPD630E□□132MM25
	1,600	16 × 35	0.10	0.027	0.15	4,590	3,420	EGPD630E□□162ML35H
	1,600	18 × 30	0.10	0.028	0.15	4,080	3,220	EGPD630E□□162MM30
	1,800	16 × 40	0.10	0.025	0.14	5,190	3,670	EGPD630E□□182ML40H
	2,200	18 × 35	0.12	0.022	0.12	5,220	3,690	EGPD630E □ □222MM35
	2,400	18 × 40	0.12	0.021	0.11	5,660	3,820	EGPD630E□□242MM40

 \Box : Enter the appropriate lead forming or taping code.





STANDARD RATINGS

WV	Cap (µF)	Case size φ D×L(mm)	tan δ	ESR (Ω max./100kHz)		Rated ripple current (mArms/100kHz)		Part No.
(V _{dc})				20℃	-40°C	125℃	135℃	
	270	12.5 × 20	0.08	0.072	0.56	1,640	1,420	EGPD800E□□271MK20H
	390	12.5 × 25	0.08	0.052	0.39	2,520	2,050	EGPD800E□□391MK25H
	470	16 × 20	0.08	0.053	0.34	2,140	1,910	EGPD800E□□471ML20H
	510	12.5 × 30	0.08	0.042	0.30	3,110	2,630	EGPD800E□□511MK30H
	620	12.5 × 35	0.08	0.035	0.25	3,760	2,970	EGPD800E□□621MK35H
	620	18 × 20	0.08	0.044	0.26	2,350	2,100	EGPD800E□□621MM20H
	680	16 × 25	0.08	0.038	0.23	2,940	2,680	EGPD800E□□681ML25H
80	750	12.5 × 40	0.08	0.031	0.22	4,610	3,260	EGPD800E□□751MK40H
	750	16 × 30	0.08	0.034	0.20	3,860	3,050	EGPD800E□□751ML30H
	820	18 × 25	0.08	0.033	0.19	3,080	2,810	EGPD800E□□821MM25H
	1,000	16 × 35	0.08	0.027	0.15	4,590	3,420	EGPD800E□□102ML35H
	1,100	18 × 30	0.08	0.028	0.15	4,080	3,220	EGPD800E□□112MM30H
	1,300	16 × 40	0.08	0.025	0.14	5,190	3,670	EGPD800E□□132ML40H
	1,300	18 × 35	0.08	0.022	0.12	5,220	3,690	EGPD800E□□132MM35H
	1,600	18 × 40	0.08	0.021	0.11	5,660	3,820	EGPD800E□□162MM40H
	160	12.5 × 20	0.08	0.090	0.75	1,580	1,410	EGPD101E□□161MK20H
	220	12.5 × 25	0.08	0.068	0.55	2,140	1,960	EGPD101E□□221MK25H
	270	16 × 20	0.08	0.067	0.47	2,050	1,670	EGPD101E□□271ML20H
	300	12.5 × 30	0.08	0.052	0.41	2,950	2,330	EGPD101E□□301MK30H
	360	12.5 × 35	0.08	0.045	0.35	3,530	2,630	EGPD101E□□361MK35H
	360	18 × 20	0.08	0.061	0.35	2,270	1,860	EGPD101E□□361MM20H
	390	16 × 25	0.08	0.048	0.33	2,790	2,360	EGPD101E□□391ML25H
100	430	12.5×40	0.08	0.038	0.29	4,140	2,920	EGPD101E□□431MK40H
	470	16 × 30	0.08	0.041	0.27	3,440	2,720	EGPD101E□□471ML30H
	510	18 × 25	0.08	0.045	0.25	2,920	2,470	EGPD101E□□511MM25H
	560	16 × 35	0.08	0.036	0.23	4,190	2,960	EGPD101E□□561ML35H
	620	18 × 30	0.08	0.037	0.20	3,920	2,920	EGPD101E□□621MM30H
	750	16 × 40	0.08	0.028	0.18	5,020	3,380	EGPD101E□□751ML40H
	820	18 × 35	0.08	0.030	0.16	4,710	3,330	EGPD101E□□821MM35H
	910	18 × 40	0.08	0.026	0.14	5,280	3,560	EGPD101E□□911MM40H

 $\square\,\square$: Enter the appropriate lead forming or taping code.

PRATED RIPPLE CURRENT MULTIPLIERS

Frequency Multipliers

Capacitance(μF) Frequency(Hz)	120	1k	10k	100k
160	0.40	0.75	0.90	1.00
220 to 620	0.50	0.85	0.94	1.00
680 to 2,000	0.60	0.87	0.95	1.00
2,200 to 4,300	0.75	0.90	0.95	1.00
4,700 to 12,000	0.85	0.95	0.98	1.00

The deterioration of aluminum electrolytic capacitors accelerates their life due to the internal heating produced by ripple current. For details, refer to Section "5-3 Ripple Current Effect on Lifetime" in the catalog, Technical Note.

Please contact us for lifetime estimation.



- Always read "Notes on Use" before using the product in order to enable you to use the product correctly and prevent any faults and accidents from occurring.
- Request the Product Specification on the product of NIPPON CHEMI-CON CORPORATION to refer to it as well as this brochure prior to the order of the products. Some specific notes on use of the ordered product may be described in the specifications.
- The products listed in this catalog are designed and manufactured for general electronics equipment use and are not intended for use in applications that can adversely affect human life; where the malfunction of equipment may cause damage to life or property. In addition, our products are not intended to be used in specific applications that may cause a major social impact. Please consult with us in advance of usage of our products in the following listed applications. ① Aerospace equipment ② Power generation equipment such as thermal power, nuclear power etc. ③ Medical equipment ④ Transport equipment (automobiles, trains, ships, etc.) ⑤ Transportation control equipment ⑥ Disaster prevention / crime prevention equipment ⑦ Highly publicized information processing equipment ⑧ Submarine equipment ⑨ Other applications that are not considered general-purpose applications.
- The circuits described as examples in this catalog and the "delivery specifications" are featured in order to show the operations and usage of our products, however, this fact does not guarantee that the circuits are available to function in your equipment systems. We are not in any case responsible for any failures or damage caused by the use of information contained herein. You should examine our products, of which the characteristics are described in the "delivery specifications" and other documents, and determine whether or not our products suit your requirements according to the specifications of your equipment systems. Therefore, you bear final responsibility regarding the use of our products.
 - Please make sure that you take appropriate safety measures such as use of redundant design and malfunction prevention measures in order to prevent fatal accidents and/or fires in the event any of our products malfunction.
- We strongly recommend our customers to purchase Nippon Chemi-Con products only through our official sales channels. We assume no responsibility for any defects or damages caused by using products purchased from outside our official sales channel or of counterfeit goods. In addition, we will ask the customer to pay the investigation cost for products purchased outside our official sales channel.
- We reserve the right to discontinue production and delivery of products. We do not guarantee that all the products included in this catalog will be available in the future.
 - The aforementioned does not apply in the case of individual agreements deviating from the foregoing for customer-specific products
- We continually strive to improve the quality and reliability of our products, but in any case that our product does not meet our published specifications, please stop using it promptly and contact us immediately. As for compensation for non-conforming goods delivered by Chemi-Con, we will limit it only to goods found in non-compliance of our published specifications. This may be accomplished by a no cost replacement of non-conforming individual products, a credit of the piece price paid per each individual non-conforming product, or in other ways deemed necessary.
 - In addition, we have an established system with enhanced traceability, therefore we will limit the applicable lot items for any potential compensation.

Part Numbering System
Part Numbering System (Appendix)
Standardization
Available Items by Manufacturing Locations
Environmental Measures
Technical Note
Precautions and Guidelines
Recommended Soldering Conditions
Taping, Lead-preforming and Packaging
Available Terminals for Snap-in and Screw Mount Type